

Meetings are now on THE 4th TUESDAY OF THE MONTH IN THE EVENING. Premeeting starts at 5pm and main meeting starts at 6:30PM. Meetings continue to be hosted at CTF at 8300 Valcour Ave; Affton, MO. Next meeting will be July 22, 2025.



Jerry Rymarquis – Angels Large and Small ● Jerry demonstrated how to turn ornament and display size angels. The dimensions used for the angels are shown below.

For 65 to 7" angel Block 34" Turn down to 3" at and Small Hole 3" Int F"in Ming 4" deamater Lange Hole 15 bit 3" in Body 5,25" to Beal For 3,5 totangel Block 23" Turn down tod 25 at end Small hole #"bit 3" in Hing 24 To 2.5 deameter Large hole 5 Art 3 in Boody 2.5 to Head



The blank is mounted between centers and rounded to a cylinder and tapered to form the body

head with a tenon on the top end.

and





The blank is then mounted in a chuck and the bottom hollowed to reduce weight and to take an expansion



grip in a chuck to finalize the head. A hole is drilled in the body to mount the wings.

A glue block is attached to a blank to turn a



bowl shape to form the wings. Holes are drilled away from the edge to easy sanding and





then separated using a band saw or carving bits after finishing the shaping. A tenon is left on the front to mount the wings on the body.

Thanks to Jerry for a great demonstration on turning angels. The demo will be available on the <u>WTSTL YouTube channel</u>.



Pre Meeting • Rob Conaway demonstrated how to turn "artifacts" from small branches. Turning between centers a tenon is cut on one end and the branch mounted in a chuck. The branch can then be shaped as

desired and hollowed. An expansion grip with a chuck can then be used







to finish the bottom.

Mentoring The Board recognizes the value of hands-on and one-on-one instruction. **Check the website for information on the mentoring program.** It will be one turner at a time; you must provide your project, tools, and face shield; a mask must also be worn. Make arrangements with the mentors to participate. Several of our members have taken advantage of this opportunity and provided very positive feedback on the mentor's knowledge and instruction.

WTSTL Tool Boxes and Turning Tools • Each of our Comet lathes has a number and there is a tool box with tools with the same number in the movable/lockable cabinets. When setting up the pre-meeting area get the numbered box that goes with that Comet. This helps us identify any missing items and which box to replenish.

It is also very important to put the tools from a specific box back into that same box for inventory control. And, be sure that the tool boxes are taken back to the meeting room and stored in the locked mobile cabinets. The chuck and all loose items (spurs, knock out bar, ...) should be removed from the lathe and put back in the tool box for secure storage.

WTSTL Hybrid Meetings • Each meeting lets us improve and address new issues with our hybrid system. In person meetings will continue to be open to visitors (except when a paid demonstrator is scheduled); remote participation will be available via Zoom.

Website Electronic membership to the WTSTL is available via the club website. After entering your contact information and selecting your plan, log on to your PayPal account to complete your application and enter the amount to pay. When PayPal asks for our organization, enter Woodturners of St. Louis. You will receive a follow up email with your membership card. If you are not contacted within a couple of weeks, email the club Treasurer.



President's Spin Well we have started the summer meeting schedule with a hot one! Thank you Jerry Rymarguis for doing a great job in the heat showing how to make angels. I appreciate the participation in the pre and meeting demos.

Do you have a thing you love to turn? A unique or clever way of turning or making a project? We would like to fill in the rest of the pre-meeting demos. It would be good to get a jump on the demos for 2026, since there are only 4 more meetings with demos this year.

Have a great Independence Day! Until next month, keep turning! - **Rob Conaway**

President's Challenge • Members select their choice of winner for the PC. During the break, review the items on the challenge table. Separate your ticket and write your selection (the number in front of each entry) on the back of the one marked "TICKET". Place it in the PC bowl. Your voting ticket will enter you in the door prize drawing. One PC entry per member; must be turned following the challenge.

Congratulations to the June PC winner: Steve Reynolds for his large glue up bowl.

President's Challenge for July 2025 – Turn an angel or community service item.



Treasurer Report • **Dues are due for 2025 membership.** Electronic membership applications and payments can be made on the website. If you prefer to complete and mail a paper application, it is available and can be down loaded from the club website. Renewing and new members are asked to complete the new application form. Club patches are available from the Treasurer for \$5.



We are currently at 85 members for 2025. – Charles Sapp



Secretary Report • The pre-meeting demonstration was conducted by Rob Conaway showing how to turn an Artifact Pot.

Club members decided not to hold a picnic prior to the September meeting. So the club will have both a premeeting and meeting as usual in September.

The meeting demonstration was on creating Angels for ornaments or table decorations. Jerry Rymarguis was the demonstrator.

We had 26 members present. We had 2 visitors in attendance. In addition, we had 4 people attending via Zoom. - Valerie Botkin



Library News • The library is only open on Tuesday evening at our club meetings and is open to all our paid members for checking out books, videos, and DVD's.

Several new issues of Woodturning magazine have been added to the library.

Our library is a great source of inspiration and knowledge. Members can access a complete listing content on the club website. Please take advantage of this wonderful club benefit and return items in a timely manner. – **Moe Milstead**

ZOOM Streaming Links • Our meetings will be streamed via ZOOM unless noted in the meeting information on the web page. All members should receive a reminder and the ZOOM link during the week prior to the meeting. If you do not receive the link by the Thursday prior to the meeting, <u>send an email to CWSAPP@CHARTER.NET</u> requesting the link.

Community Programs



<u>Beads of Courage</u>: The Beads of Courage is a program for kids in need. BOC is a notprofit organization dedicated to improving the quality of life for children and teens coping with serious illness. The program integrates the use of beads as visible, tangible symbols of their experiences and treatment. Children receive a bead for

every test, procedure, or treatment they undergo. Woodturners donate boxes to hold the beads they earn. Details on requirements for the boxes can be found on the club web site. Suggestions for BOC bags can be found <u>here</u>. Ceramic beads to attach to the boxes are \$1.25 (13/16" in diameter) and available from Rob. Bring your boxes (or bags) to the meeting and give them to Tom Reel.

Pens for the Troops – Kits are available from the club Treasurer for a \$3 deposit which is returned to you when a completed pen is returned for the program – get your kits and return completed pens to Charles Sapp. Our goal for 2025 is 275 pens.



Wig Stands – This is a new project for the club. Wig stands will be collected and delivered to a hospital in the fall. A video is available on our YouTube channel and article links included in the March 2025 newsletter on how to turn a wig stand.



Video Resources •

- The Woodturners of St. Louis have a YouTube channel. On it you will find many of our demonstrations. To find the videos go to YouTube.com and search on
- Woodturner St Louis. <u>https://www.youtube.com/@woodturnersstlouis2950/videos</u>

Members in the News Moe and Devon Milstead were vendors at the St. Louis Pen Show. The show had 93 vendors from 42 states, Japan and Canada. Devon displayed many of the pens he turns and Moe displayed some of his turnings.



Positions to Fill •

- Newsletter Editor / Assistant The editor is responsible for collecting articles, editing, and assembling the club newsletter.
- Audio / Visual Team Additional support is needed to help set up, monitor and understand the system for backup. Additional support would really help. Talk to Steve Botkin to volunteer.
- Pre-Meeting Mentor Set up the Comets and be available to mentor members and visitors
- We appreciate all the help with set up and clean up. Contact Rob Conaway for more opportunities.

Tax Deductions The Woodturners of St. Louis is a 501 (c)(3) charitable organization. Donations may be tax deductible. Donate up to \$100,000 annually from your IRA directly to a qualified charity through a <u>qualified</u> <u>charitable distribution</u>. (As long as certain rules are met-such as you're at least 70½ when making the gift, and the check is payable directly to the qualified charity-then the distribution shouldn't be taxable income.) **Contributions accepted at any time of the year!**



Vendor / Sponsor Discounts • Check the website for vendors that offer discounts to club members. When shopping at Rockler in Bridgeton, ask them to register your purchase with the WTSTL as they provide gift cards to the club for door prizes after a number of purchases.




Calendar of Upcoming Events				
Date	Pre-Meeting 5:00 pm – 6:00 pm	Meeting 6:30 pm – 8:30 pm		
July 22, 2025	Steve Reynolds – Spindle Gouge hands on *	Jeff Hornung - Rose		
Aug 26, 2025	TBD	Steve Nagy – Featured Rings		


• Using a Spindle Gouge: In July, the pre-meeting will be the usage of a spindle gouge. This will be for beginners or people who do not use spindle gouges. This will be a hands on demo. We will provide lathes, wood and instruction. Please bring the following: Eye/face protection and at least one spindle gouge.


June Show and Tell




Charles Sapp














Sean Follis

































Facebook site ● Check out the club Facebook page: https://www.facebook.com/pages/Woodturners-of-St-Louis/292734664135601



and "Like" the page (click on the "Like" icon) to receive updates. You can also post your pictures on this site.

Facebook Group • Our club has a Facebook group that is a great way to post pictures of your work, provide tech tips, and share ideas. When you go to the site:

<u>https://www.facebook.com/groups/1157348070957128/?fref=nf</u> click on "Join" and your request will be processed by our Facebook administrator. It is a closed group and only seen by members.

Our URL is <u>WTSTL.com</u>. If you have issues or questions, contact the web master. **Items submitted for the Show and Tell are now being displayed on the home page of the web.**

If you enjoy turning wood, making things on your lathe or want to learn more about woodturning then join the <u>Woodturners of St. Louis</u>. Learn and share ideas with like-minded Woodturners of St. Louis. Our chapter normally meets from 6:30 pm to 8:30 pm on the fourth Tuesday of every month at 8300 Valcour Avenue, St. Louis, MO with a pre-meeting at 5:00 pm.

American Association of Woodturners WTSTL is one of 350+ worldwide chapters of the American Association of Woodturners. We encourage you to join this organization. The AAW is dedicated to providing education, information, and organization to those interested in woodturning. You can join the AAW at their site: http://woodturner.org/member/MemberLogOn.asp.

Membership comes with access to on-line training information and includes a subscription to the *American Woodturner* magazine. Our club is a chapter of the AAW and we encourage all club members to join the AAW. They have been publishing a great series of on-line woodturning training articles for members that are worth the price of membership by themselves. They have also indexed all of the past AAW magazine articles so you can search and find help with most any issue you have or ideas on your next project.

President:	Rob Conaway	314.378.2514	<u>rjconaway@yahoo.com</u>
Vice President:	Tom Zeller	314.484.6499	zellertom83@gmail.com
Secretary:	Valerie Botkin		valeriebotkin@gmail.com
Treasurer:	Charles Sapp	636.928.0149	<u>cwsapp@charter.net</u>
Newsletter:	Charles Sapp	636.928.0149	<u>cwsapp@charter.net</u>
Librarian:	Moe Milstead	501.286.5923	moe milstead@msn.com
Audio Visual:	Steve Botkin	314.504.0684	Steve@Botkin.ws

Questions: webmaster@wtstl.com

Show and Tell items are featured on a slide show on the club website home page. Check it out! <u>www.WTSTL.com</u>